ENTRY CHECKLIST

The following 3 items must come with your individual work for submission to the contest. Please follow carefully the instructions as explained below.

1. Completed application form 2. Entry Label 3. ID tag for submission work

<ENTRY LABEL>

- If you have more than one entry, a separate entry label is required for each individual entry.
 (ONE ENTRY = ONE LABEL).
- Please make a copy if you need extra labels.

FILL OUT EXAMPLE

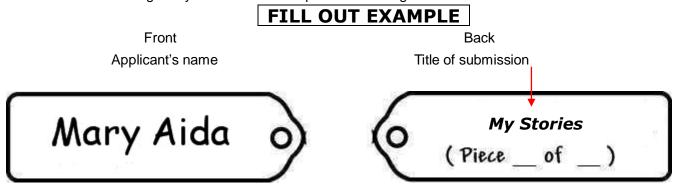
2023 Int'l SILVER ACCESSORIES CONTEST ENTRY LABEL

*Please fill out the thick-lined space in block letters.

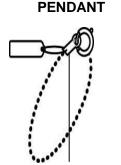
Name of applicant:	
Mary Aida	
Selected Theme: Tick the box	
□ Stories □	Open Theme
Submission Category: Tick the box	
	ER QUILLING & ORIGAMI
☐FRAMED DECORATION ☐ NEW MOKUME-GANE & NERIKOMI	
Title of submission:	
My Stories	
Total # of piece(s):	Filled out by office
	Country:
1 \ pc(s)	Reg.#:
*If your entry consists of more than 2 pieces, please indicate total number of pieces	

<ID TAG>

- A separate tag is required for each individual work.
- Please attach the tag firmly on the work as explained in the figures below.



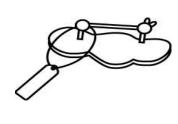
*For multiple submissions, please number each piece.



*Please tie on the plate.

EARRINGS

*Please close the screw.



BROOCH



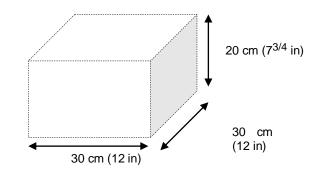




<SIZE LIMITATION>

Please submit the work to fit within the size limitation in the appropriate category.

Ring / Accessories / Silver Quilling & Origami / New Mokume-Gane & Nerikomi



Framed decoration

